Garden Art - Mask 01

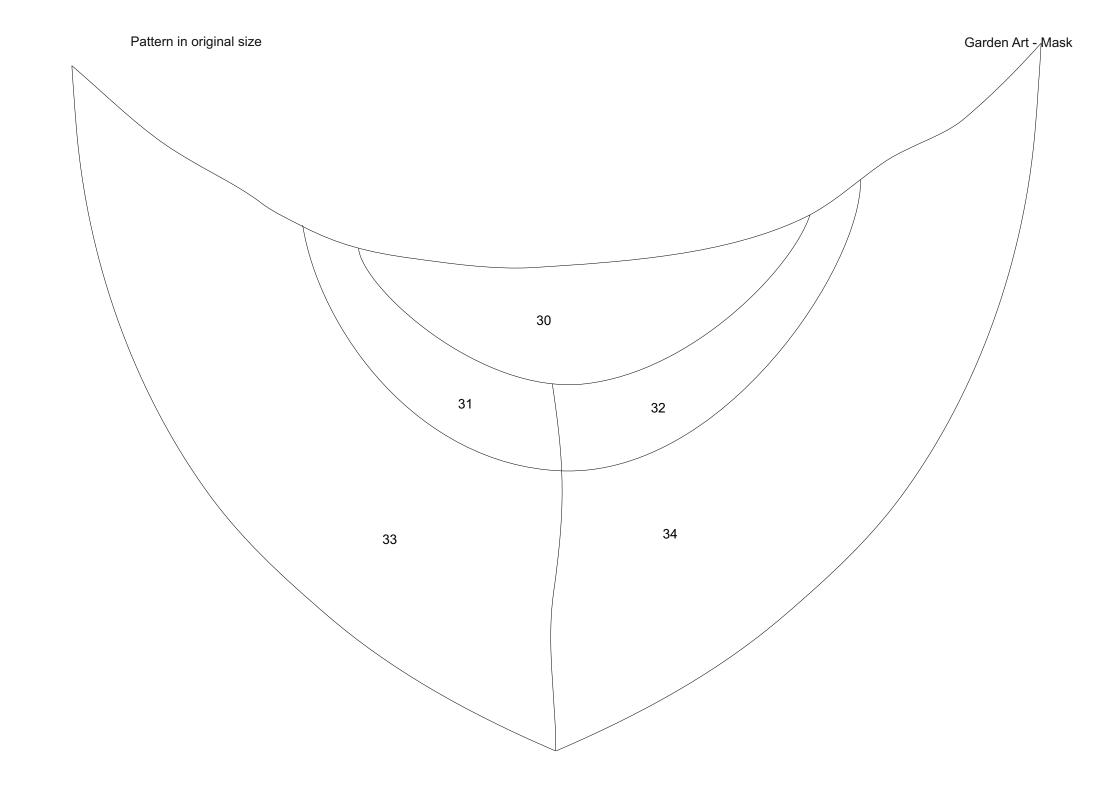
© www.inspiration-for-glass.com

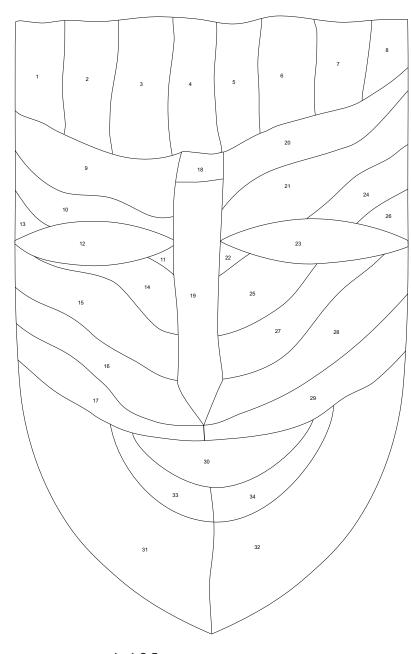


Garden Art " Mask "



All information without guarantee. "Mask " 41 x 26 cm (16 x 10 ")





scale 1:2,5

piece	glass selection as in original
1, 3, 5, 7, 18	Spectrum Glas 526-2 W
2, 4, 6 ,8	Spectrum Glas 161 W
9,13,14,16,20	Spectrum Glas 100 CZ
24,25,28,30-32	Spectrum Glas 100 CZ
12 + 23	Spectrum Glas 100 GG iri
19	Spectrum Glas 100 Rip
10,11,15,17	Spectrum Glas 171 W
21,22,26,27,29	Spectrum Glas 171 W
33 + 34	Spectrum Glas 151 W

The principle is simple ..

Around the actual glass work solder a metal construction. Use a Metal pipe as a stand and you're set.

A few general notes on the materials used in the metal frame:

LIVING inEUROPE - METRIC system:

Materials should be in color glass trade actually known under the following numbers:

4252000 - You will need 2 meters

1 meter brass tube with an outside diameter of 5mm and wall thickness 0.45 mm

4251800 - You need 0.5 meters

1 meter of brass pipe with outer diameter and 2mm wall thickness 0.5 mm

4220000 - You will need 1 meter

Metal strips 1mm x 3.6 - usually as "wrench" means.

2431800 - You will need 2 pieces

Brass washer diameter 20mm x hole 10mm x 2mm thick

The copper pipe with outer diameter 12mm and thickness 1mm is availble at the hardware store.

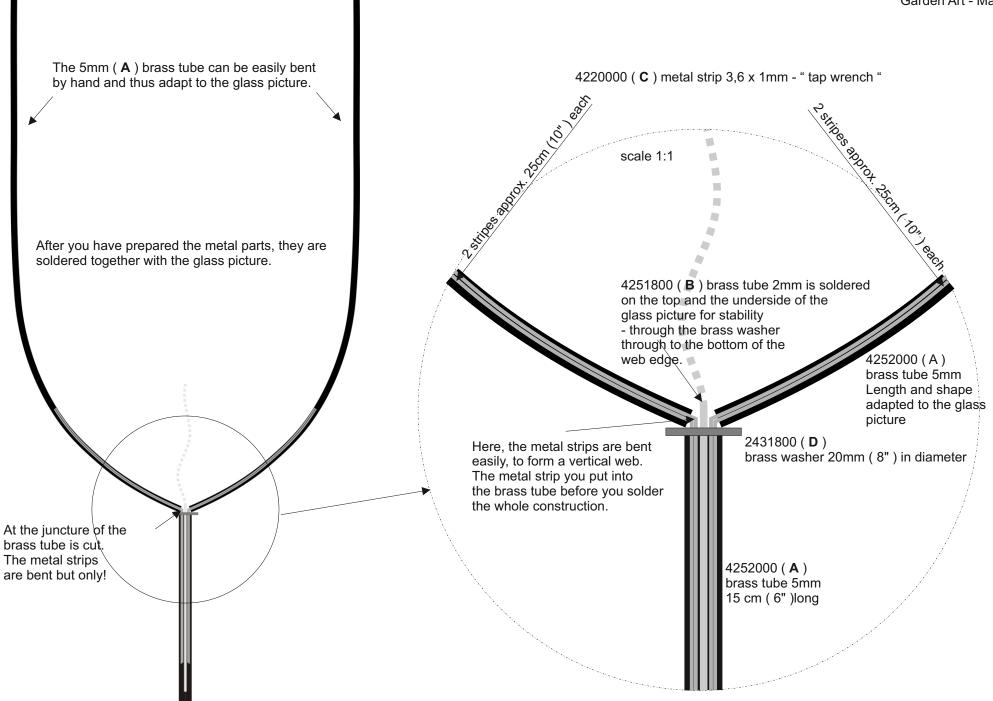
A detailed instruction you will find for free download on the "garden art "overview page. A simplified schematic diagram can be found here on the next page.

LIVING in the USA:

Materials should be found at your art glass supplier or hardware store :

- (A) You will need 7'
 - brass tube with an outside diameter of 13/64" and wall thickness 3/64"
- (B) You need 25"
 - brass pipe with outer diameter and 5/64" wall thickness 3/64"
- (C) You will need 1 meter metal strips 1mm x 9/64" usually as "wrench" means.
- (D) You will need 2 pieces brass washer diameter 51/64" x hole 13/32" x 5/64" thick

The copper pipe with outer diameter 1/2" and thickness 1/8" is availble at the hardware store.



For detailed instructions for the metal frame, please go back to "gardenart overview" or click here: www.inspiration-for-glass.com/english/gardenart