
## Wall Picture - In Focus

© www.inspiration-for-glass.com



Room design "in Focus"

Original size a. 88 x 51 cm / 35" x 20"

## Room design "in Focus"


Material proposal:

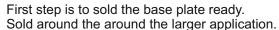
basis glass: an interesting sheet, clear with or without texture, or colored of course larger application: dominant application color-matched smaller application, preferably dichroic glass.

Materialas shown in the original picture:

basis glass: Bullseye 1101-48 Fi, clear, Prismatic texture, iridescent larger application: Bullseye 1125-31 Fi, transparent orange iridescent smaller apllication: Dichroic ( 3534235 ) UCGR-RR clear ripple 3 mm transmission clear, reflexion red

wall mounting: 4 x distance holder 4596100





Clean and patine both disks.

Then apply the big application with small solder points onto the base plate.

The small application will be stuck to the glass, with a suitable adhesive glue for greater application.

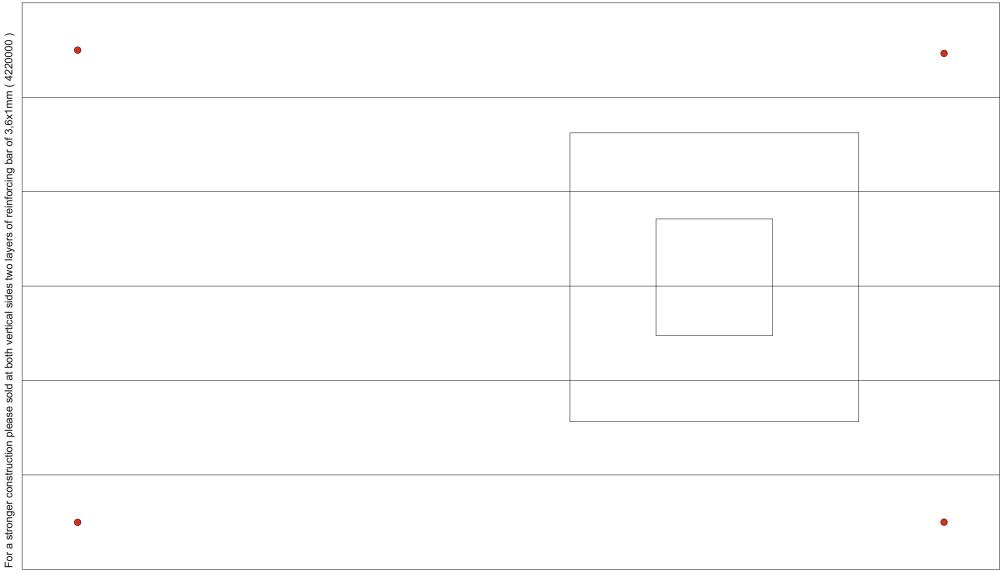


For a stronger construction please sold at both vertical sides two layers of reinforcing bar of 3,6x1mm ( 4220000 )

Some glass manufacturer do not cut off the long sided edges from the glass pane.

These slightly irregular margins underline the interesting character of this image.

With glass from a diffrent factory however, you can also bring the edges, into a slightly irregular shapes yourself.



= here you drill a hole of about 6-7mm in diameter. You will need the four holes, for mounting the glass picture onto the wall.
wall mounting with: distance holder 4596100